

When all you need is everything, it's good to know that there is one company that you can count on to deliver complete solutions and services. System 3R equips world-class electrical discharge machines (EDM), Laser texturing and Additive Manufacturing through to first-class Milling by Tooling, Automation and software systems — all backed by unrivalled customer service and support — we, help you raise your game and increase your competitive edge.

Swedish design and quality



Contents

4 Modularly Automation

- 10 Options
- 11 Technical specifications
- 14 WSM WorkShopManager



Partnering your production

- + Can serve one or two machines in a production cell.
- + One or two magazine capability gives exceptionally flexible capacity.
- + Large doors facilitate loading of workpieces and tools into the magazines.
- + Integrated pneumatic control of gripping devices and table chucks.
- + Minimal floor space requirements.

Achieve greater return on your investment!

Customer-specific Solutions

Modularly adapted to your needs

Milling application

WorkPartner 1 + (LR Version) Large magazine capacity Two types of tooling Heavy loading station





Automation

Milling





Wire-cutting EDM (wireEDM) application

WorkPartner 1 + (LH Version) Heavy loading station





Automation

Wire cutting

EDM application

WorkPartner 1 + (LH Version) Heavy loading station Drain station





Automation

Die sinking





Laser application

WorkPartner 1 + (LL Version)





Automation

Las

Mixed technologies EDM & Milling

WorkPartner 1 + (LH Version) Large magazine capacity Two types of tooling Heavy loading station Drain station







Milling



Die sinking



Rail application for front loaded milling machines

WorkPartner 1 + (LH Version) Heavy loading station






Automation

Milling

Standardized modules

8 modular models!



WorkPartner 1+ offers maximum magazine capacity in minimum floor space. Unlike many other solutions on the market, there is no risk of "painting yourself into a corner". Our modular magazines give an unprecedented flexibility that can be adapted to each user's needs. If you start with a single magazine, one more can be added whenever required.

WorkPartner 1+ is equally ideal for milling machines, die-sinking, wire EDM machines, laser machines and grinding machines. Similarly, it is equally efficient whether used in one-off or series production.

With generous magazine doors that facilitate loading/ unloading, WorkPartner 1+ is extremely user friendly. Other advantages include rapid change cycles, integrated pneumatic control of gripping devices and table chucks and minimal floor space requirements.

Modular components



Manipulator unit



Light magazine



Heavy magazine



Rotary magazine



WorkPartner 1 +

With two magazines (LL version):

+ Two light magazines (in this case 16 levels and 10 pallets/level. Total 160 Macro 54 pallets)



WorkPartner 1 +

With two magazines (LH version):

- One light magazine (in this case 8 levels and 10 pallets/level. Total 80 Macro 54 pallets)
- + One heavy magazine (in this case 5 levels and 2 pallets/level. Total 10 Dynafix 350 pallets).



WorkPartner 1 +

With two magazines (LR version):

- One light magazine (in this case 8 levels and 10 pallets/level. Total 80 Macro 54 pallets)
- + One rotary magazine (in this case 5 levels and 4 pallets/level. Total 20 Dynafix 350 pallets).



WorkPartner 1 +

With one magazine (L version):

 One light magazine (in this case 8 levels and 10 pallets/level. Total 80 Macro 54 pallets)





WorkPartner 1 +

With two magazine (HR version):

- One heavy magazine (in this case 5 levels and 2 pallets/level. Total 10 Dynafix 350 pallets)
- + One Rotary magazine (in this case 5 levels and 36 pallets/level. Total 180 Macro 54 pallets).

WorkPartner 1 +

With one magazine (H version):

 One heavy magazine (in this case 5 levels and 2 pallets/level. Total 10 Dynafix 350 pallets)



WorkPartner 1 +

With two magazines (HH version):

 Two heavy magazines (in this case 10 levels and 2 pallets/level. Total 20 Dynafix 350 pallets)




WorkPartner 1 +

With one magazine (R version):

+ One rotary magazine (in this case 5 levels and 4 pallets/level. Total 20 Dynafix 350 pallets)


Options Loading door With one sliding shelf as a loading station.



Cell PC

WorkPartner 1+ equipped with Cell PC.

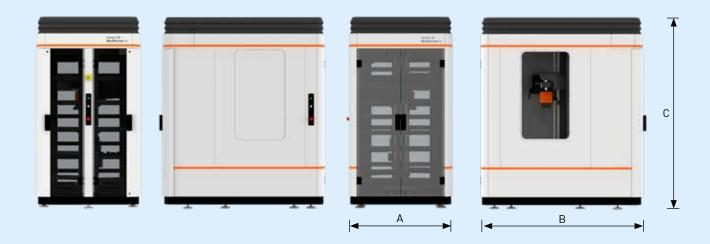
- + Doors for loading & unloading
- + Security glass door, 10 mm



Drain station

For emptying fluids from workpieces.

Technical specifications WorkPartner 1+



Foot print			
One light magazine	A = 1310, B = 1800, C = 2460 mm (A = 52, B = 71, C = 97 in)		
One heavy magazine	A = 1310, B = 2060, C = 2460 mm (A = 52, B = 81, C = 97 in)		
One rotary magazine	A = 1310, B = 2638, C = 2460 mm (A = 52, B = 104, C = 97 in)		
Two light magazines	A = 1310, B = 1800, C = 2460 mm (A = 52, B = 71, C = 97 in)		
Two heavy magazines	A = 1310, B = 2480, C = 2460 mm (A = 52, B = 97.5, C = 97 in)		
One light magazine & one heavy magazine	A = 1310, B = 2060, C = 2460 mm (A = 52, B = 81, C = 97 in)		
One light magazine & one rotary magazine	A = 1310, B = 2638, C = 2460 mm (A = 52, B = 104, C = 97 in)		
One heavy magazine & one rotary magazine	A = 1310, B = 3060, C = 2460 mm (A = 52, B = 120, C = 97 in)		
Constitution of			
Specifications			
Transfer weight	80 kg. (pallet with workpiece) 177.8 lbs (pallet with workpiece)		
Max. X-reach	1244 mm (two magazine versions),		
Max. X-1 cacii	49 in (two magazine versions)		
Max. Z-reach	1500 mm		
	59 in		
Max. C-rotation	330°		
Required air pressure	6 ± 1 bar, 150 litres/minute		
Required power supply	Single-phase, 180-240 V AC, 14 A at 180 V AC, 20 A at 230 V AC.		
Interface	RS-232, 24V I/O, (Various) Industrial Field Buses		
Double emergency stop			
Options and accessories			
Loading station			
Draining station			
ID-system with or without automatic scanning			
Internal magazine lighting (LED)			
Cell PC with WSM software			
Customer chosen color for outer casings			
Manual rail			

Technical specifications WorkPartner 1+



Double





Optional grippers

Turning



Option

Manual rail – slide away WorkPartner 1+ for manual operation of front-loaded machines

Magazine capacity

There are three types of magazine, light (L), heavy (H) and rotary (R). Up to two magazines can be connected to the changer.

One magazine: L, H or R.

Two magazines: L + L, H + H, L + H, H + R or L + R.

Note: Each individual magazine is intended for one and the same pallet system.

The magazine capacity is determined entirely by the shape and size of the workpieces. The tables below show only "guideline values" for each pallet system carrying workpieces of a "standard" size and shape.

Pallet systems in the LIGHT magazine	No of levels	No of pallets/level	Total
Macro 54/70	8	10	80
Macro PT (70x70)	8	10	80
Macro 116	8	6	48
Macro Chip Guard	8	6	48
Matrix 110	8	6	48
Matrix 142	5	5	25
MacroMagnum 156	5	5	25
GPS 70	8	10	80
GPS 120	8	6	48
ITS50	8	10	80
ITS72	8	9	72
ITS115	8	6	48
ITS148	5	5	25

Pallet systems in the HEAVY magazine	No of levels	No of pallets/level	Total
MacroMagnum 156	5	4	20
Matrix 110	5	4	20
Matrix 142	5	4	20
GPS 240	5	2	10
Dynafix 280/350	5	2	10
ITS148	5	4	20
UPC 320 Fork/RCS	5	2	10

Note: When carrying out wire EDM with Macro, MacroTwin or Unimatic, solutions are customer specific – the number of positions per rack is entirely determined by the nature of the devices securing the workpiece and not by the pallet system.

Pallet systems in the ROTARY magazine	No of levels	No of pallets/levels	Total
Macro 54	7	36	252
Macro 70	7	30	210
Macro 116	5	12	60
Matrix 110	5	12	60
Matrix 142	5	12	60
MacroMagnum 156	5	12	60
GPS 70	7	20	140
GPS 120	5	12	60
GPS 240	5	6	30
Dynafix 280	5	5	25
ITS50	7	36	252
ITS148	5	12	60
UPC 320 Fork/RCS	5	4	20

Note: When carrying out wire EDM with Macro, MacroTwin or Unimatic, solutions are customer specific – the number of positions per rack is entirely determined by the nature of the devices securing the workpiece and not by the pallet system.



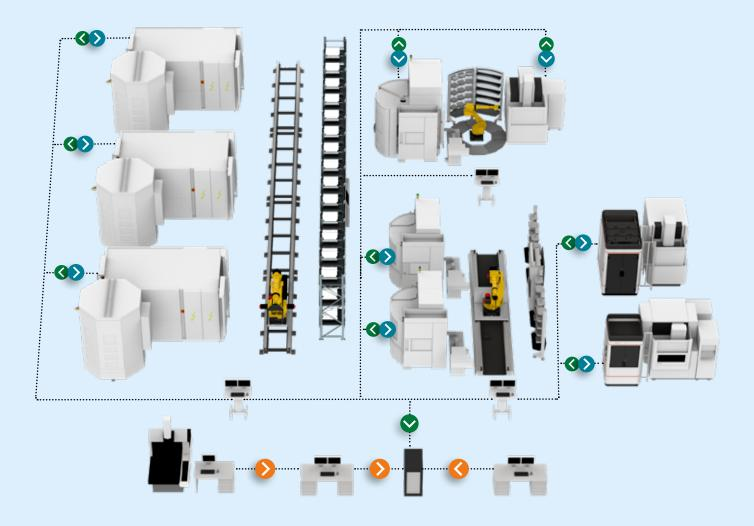




Light magazine

Heavy magazine

Rotary magazine



WSM - WorkShopManager

User-friendly Cell Management Software

- + Necessary data is entered quickly and in a structured manner.
- + Quick, precise overview of the entire process chain.
- + Increased flexibility: The order of priority can be changed at any time.
- + Simpler, safer preparation of automated cells.
- + The risk of errors due to the human factor is minimized.
- + Increased process security.



- + Create an order
- + Assign operations and NC programs
- + Retrieve offset values
- + Release the order for production.

• Execution – CellManager

- Manage the pallet ID codes and magazine positions
- + Create priority lists
- + Automatically start available jobs in the order of the priority list
- Update the information in the database with the status and machining times of individual orders.

Monitoring - CellMonitor

- + Display status of all cells
- + Display status of individual machines and processes.

Statistics - WSM Statistics

- + Retrieve and analyze cell utilization data
- + Retrieve and analyze order data.

© GFMS, System 3R International AB, 2022. Subject to modifiactions.

Optimize the uptime of your equipment with our Customer Services

System 3R's Customer Services is uniquely positioned to help you maximize the availability, value, precision and productivity of your System 3R equipment. Our cost-effective, customer-centric and expert services put your success at the center, ramp up your productivity and ensure predictable, uninterrupted uptime. System 3R's service engineers are your expert partners for a wide range of success-triggering services.

For more info ask your local System 3R dealer.

For contact details, please refer to: www.system3r.com.



